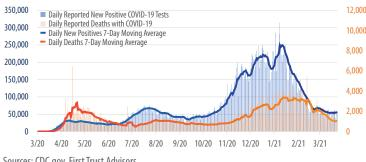
[First Trust **COVID-19 TRACKER**

Daily Reported New Positive COVID-19 Tests vs. Daily Reported Deaths with COVID-19 in the U.S.





Sources: CDC.gov, First Trust Advisors

U.S. COVID-19 Vaccine Doses Administered by Vaccine Type

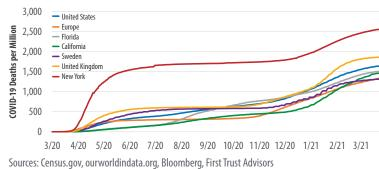
As of March 24, 2021



Sources: CDC.gov, First Trust Advisors

Deaths Per Million in Places with Very Different Lockdowns

March 1, 2020 - March 24, 2021



A study done by the CDC of 71,491 U.S. patients who were hospitalized, required a ventilator, or died due to COVID-19 found that 79% were either overweight or obese.1

Path to Immunity

250

200

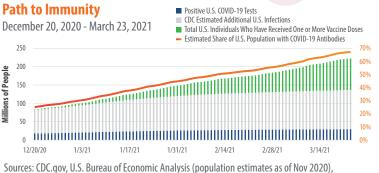
150

100

50

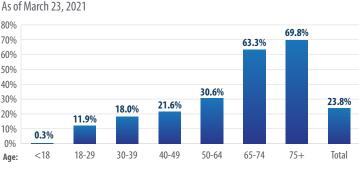
٥

Millions of People



First Trust Advisors

Share of People Who Have Received at Least One Dose of the **COVID-19 Vaccine by Age**

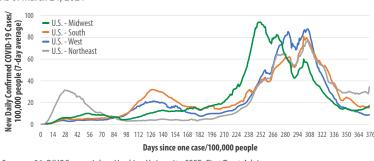


Sources: CDC.gov, Census.gov (population estimates as of 4/1/20), First Trust Advisors

A new study from the National Bureau of Economic Research has found that 87% of COVID-19 coverage in national U.S. media last year was negative. The share was 51% in international media, 53% in U.S. regional media and 64% in scientific journals. The negativity of the U.S. major media is notable even in areas with positive developments including school re-openings and vaccine trials. Media negativity is unresponsive to changing trends in new COVID-19 cases or the political leanings of the audience.²

Daily Reported COVID-19 Cases by U.S. Regions, **Normalized by Population**



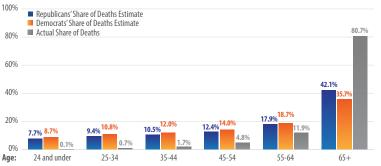


Sources: 91-DIVOC.com, Johns Hopkins University CSSE, First Trust Advisors

¹CDC.gov (March 12, 2021); ²nytimes.com (March 24, 2021)

Partisan Differences in Perceived Share of Deaths by Age from COVID-19

July 2020 - August 2020



Sources: Brookings.edu, Franklin Templeton-Gallup Economics of Recovery Study, July-August 2020, First Trust Advisors