WEEKLY HIGH FREQUENCY DATA

Indicator	Date (2021)	Level	2019 Level	% Change 2019	% Change MOM	% Change WOW
Initial Jobless Claims	May 7	473,000	216,000	119.0%	-19.3%	-6.7%
Continuing Jobless Claims	April 30	3,655,000	1,667,000	119.3%	-1.4%	-1.2%
ASA Staffing Index	May 10	94.7	94.7	0.0%	2.3%	0.3%
Weekly Retail Sales ¹	May 15	12.6%	5.2%	NA	NA	NA
Box Office Receipts	May 7-13	\$30,074,002	\$219,497,995	-86.3%	-8.5%	4.7%
Rail Car Traffic (cars)	May 7	523,309	529,309	-1.1%	1.9%	-1.1%
Steel Production (net tons)	May 17	1,799	1,900	-5.3%	1.6%	1.4%
Hotel Occupancy	May 2-8	56.7%	68.3%	-11.6%	-3.0%	-0.4%
OpenTable State of the Restaurant Industry ^{2,3}	May 17	NA	NA	-16.5%	18.5%	3.6%
TSA Checkpoint Data ²	May 17	1,605,510	2,433,520	-34.0%	18.2%	6.6%
Supply of Motor Gasoline in the US (Mbbl/d)	May 7	8,800	9,148	-3.8%	-1.6%	-0.7%
Commercial Flights ²	May 17	75,706	114,698	-34.0%	-2.9%	-2.0%

Level is at a new recovery best

Source: First Trust Advisors, Bloomberg, Department of Labor, Redbook Research, Box Office Mojo, Association of American Railroads, American Iron and Steel Institute, Hotel News Now, OpenTable, Transportation Security Administration, Energy Information Administration, American Staffing Association, Flight Radar 24

2019 Level and % Change 2019 is from the same week in 2019, unless otherwise noted. MOM = Month-over-Month; WOW = Week-over-Week.

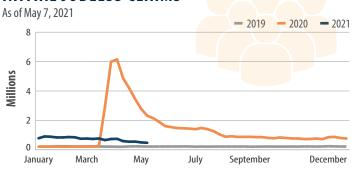
All data is for the U.S. except for commercial flights.

¹ Data for level and 2019 level are both YOY % changes.

² Data is provided daily instead of weekly; the 7-day moving average is shown.

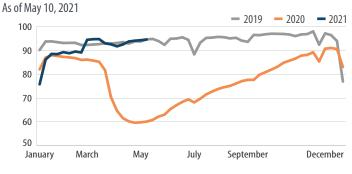
³Data shows change in seated diners from 2021 to 2019 at restaurants on the OpenTable network across all channels: online reservations, phone reservations, and walk-ins. % change MOM and WOW are the current reading minus the month ago and week ago reading, respectively.

INITIAL JOBLESS CLAIMS



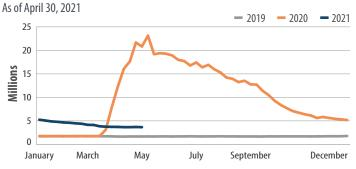
Sources: Bloomberg, Department of Labor, First Trust Advisors

ASA STAFFING INDEX



Sources: American Staffing Association, First Trust Advisors

CONTINUING JOBLESS CLAIMS



Sources: Bloomberg, Department of Labor, First Trust Advisors

WEEKLY RETAIL SALES

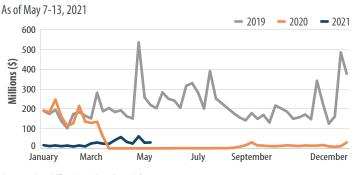


Sources: Bloomberg, Redbook Research, First Trust Advisors

RECOVERY TRACKER



BOX OFFICE RECEIPTS



Sources: Box Office Mojo, First Trust Advisors

STEEL PRODUCTION (NET TONS)



OPENTABLE STATE OF THE RESTAURANT INDUSTRY



Sources: Open Table, First Trust Advisors

SUPPLY OF MOTOR GASOLINE IN THE U.S. (MBBL/D)



RAIL CAR TRAFFIC (CARS)

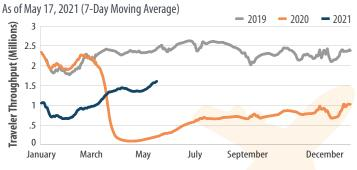


Sources: Bloomberg, Association of American Railroads, First Trust Advisors

HOTEL OCCUPANCY



TSA CHECKPOINT DATA



Sources: Transportation Security Administration, First Trust Advisors

COMMERCIAL FLIGHTS

