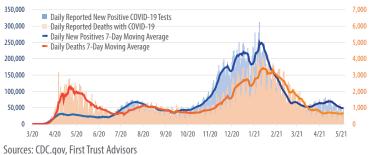
Image: Comparison of Comparison Compari

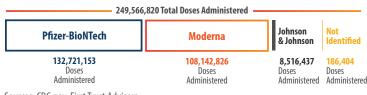
Daily Reported New Positive COVID-19 Tests vs. Daily Reported Deaths from COVID-19 in the U.S.

March 1, 2020 - May 4, 2021



U.S. COVID-19 Vaccine Doses Administered by Vaccine Type

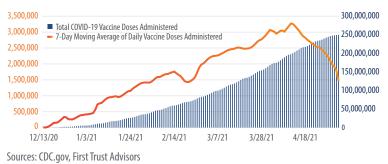
As of May 5, 2021



Sources: CDC.gov, First Trust Advisors

Total COVID-19 Vaccine Doses Administered vs. Daily 7-Day Moving Average in the U.S.

December 13, 2020 - May 4, 2021



Estimated U.S. COVID-19 Infections and Deaths by Age Group

February 2020 - March 2021

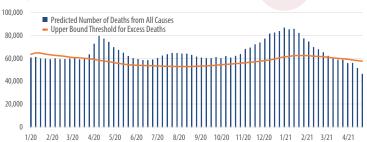
Age Group	Infections	Deaths	Infection Fatality Rate
0-17 yrs	26,670,187	266	0.001%
18-49 yrs	55,616,991	24,137	0.04%
50-64 yrs	19,685,301	83,666	0.4%
65+ yrs	12,415,830	441,279	3.6%
All ages	114,621,082	549,348	0.5%

Sources: CDC.gov, First Trust Advisors

7,000 6,000 5,000 4,000 Weekly Count

Weekly Count of U.S. Deaths and Excess Deaths

January 4, 2020 - April 24, 2021



Under the Coronavirus Response and

Relief Supplemental Appropriations Act and American Rescue Plan Act, FEMA is providing a reimbursement of up to \$9,000 for Covid-related

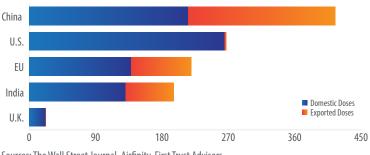
funeral expenses incurred after

January 20, 2020.¹

Sources: CDC.gov, First Trust Advisors

COVID-19 Vaccine Dose Production by Country

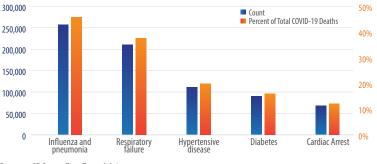
As of April 23, 2021



Sources: The Wall Street Journal, Airfinity, First Trust Advisors

An analysis by Bellwether Education Partners estimates three million students nationwide, roughly the school age population of Florida, stopped going to classes, virtual or in person, after the pandemic began.²





Sources: CDC.gov, First Trust Advisors

¹The Washington Post (April 16, 2021); ²The New York Times (May 5, 2021)