WEEKLY HIGH FREQUENCY DATA

Indicator	Date (2021)	Level	2019 Level	% Change 2019	% Change MOM	% Change WOW
Initial Jobless Claims	June 18	411,000	224,000	83.5%	1.5%	-1.7%
Continuing Jobless Claims	June 11	3,390,000	1,689,000	100.7%	-6.1%	-4.1%
ASA Staffing Index	June 21	97.1	95.6	1.5%	1.3%	2.6%
Weekly Retail Sales ¹	June 26	18.2%	5.5%	NA	NA	NA
Box Office Receipts	June 18-24	\$69,889,750	\$316,524,656	-77.9%	256.9%	-20.5%
Rail Car Traffic (cars)	June 18	514,112	525,239	-2.1%	-2.8%	-2.1%
Steel Production (net tons)	June 28	1,835	1,851	-0.9%	-0.1%	-0.2%
Hotel Occupancy	June 13-19	68.0%	75.4%	-9.8%	12.8%	3.0%
OpenTable State of the Restaurant Industry ^{2,3}	June 28	NA	NA	-4.7%	2.7%	-5.1%
TSA Checkpoint Data ²	June 28	1,996,061	2,608,602	-23.5%	15.3%	2.7%
Supply of Motor Gasoline in the US (Mbbl/d)	June 18	9,440	9,466	-0.3%	-0.4%	0.9%
Global Commercial Flights ²	June 28	87,880	123,014	-28.6%	11.3%	1.6%

Level is at a new recovery best

Source: First Trust Advisors, Bloomberg, Department of Labor, Redbook Research, Box Office Mojo, Association of American Railroads, American Iron and Steel Institute, Hotel News Now, OpenTable, Transportation Security Administration, Energy Information Administration, American Staffing Association, Flight Radar 24

2019 Level and % Change 2019 is from the same week in 2019, unless otherwise noted. MOM = Month-over-Month; WOW = Week-over-Week.

All data is for the U.S. except for commercial flights.

¹ Data for level and 2019 level are both YOY % changes.

² Data is provided daily instead of weekly; the 7-day moving average is shown.

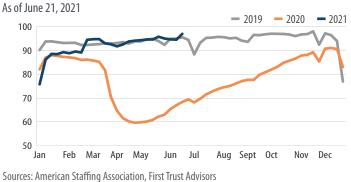
³Data shows change in seated diners from 2021 to 2019 at restaurants on the OpenTable network across all channels: online reservations, phone reservations, and walk-ins. % change MOM and WOW are the current reading minus the month ago and week ago reading, respectively.

INITIAL JOBLESS CLAIMS

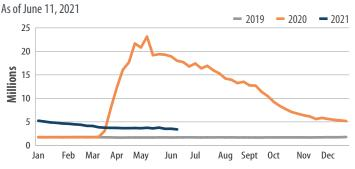


Sources: Bloomberg, Department of Labor, First Trust Advisors

ASA STAFFING INDEX



CONTINUING JOBLESS CLAIMS



Sources: Bloomberg, Department of Labor, First Trust Advisors

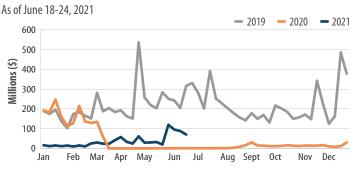
WEEKLY RETAIL SALES



RECOVERY TRACKER



BOX OFFICE RECEIPTS

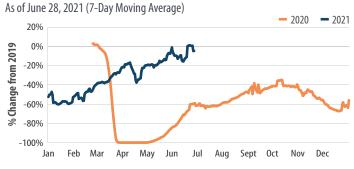


Sources: Box Office Mojo, First Trust Advisors

STEEL PRODUCTION (NET TONS)



OPENTABLE STATE OF THE RESTAURANT INDUSTRY



Sources: Open Table, First Trust Advisors

SUPPLY OF MOTOR GASOLINE IN THE U.S. (MBBL/D)



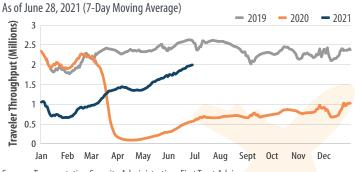
RAIL CAR TRAFFIC (CARS)



HOTEL OCCUPANCY



TSA CHECKPOINT DATA



Sources: Transportation Security Administration, First Trust Advisors

GLOBAL COMMERCIAL FLIGHTS

