WEEKLY HIGH FREQUENCY DATA

Indicator	Date (2021)	Level	2019 Level	% Change 2019	% Change MOM	% Change WOW
Initial Jobless Claims	July 16	419,000	210,000	99.5%	0.7%	13.9%
Continuing Jobless Claims	July 9	3,236,000	1,679,000	92.7%	-5.2%	-0.9%
ASA Staffing Index	July 12	95.5	93.3	2.3%	1.0%	-0.3%
Weekly Retail Sales ¹	July 17	15.0%	4.9%	NA	NA	NA
Box Office Receipts	July 9-15	\$165,272,677	\$201,907,706	-18.1%	87.9%	43.4%
Rail Car Traffic (cars)	July 16	513,255	526,172	-2.5%	-0.2%	-2.5%
Steel Production (net tons)	July 19	1,859	1,872	-0.7%	1.1%	0.4%
Hotel Occupancy	July 4-10	67.2%	74.0%	-9.2%	1.8%	2.8%
OpenTable State of the Restaurant Industry ^{2,3}	July 21	NA	NA	-4.7%	-5.2%	1.8%
TSA Checkpoint Data ²	July 21	2,072,555	2,610,706	-20.6%	6.6%	2.3%
Supply of Motor Gasoline in the US (Mbbl/d)	July 16	9,295	9,673	-3.9%	-1.5%	0.1%
Global Commercial Flights ²	July 21	95,051	125,372	-24.2%	9.9%	1.3%

Level is at a new recovery best

Source: First Trust Advisors, Bloomberg, Department of Labor, Redbook Research, Box Office Mojo, Association of American Railroads, American Iron and Steel Institute, Hotel News Now, OpenTable, Transportation Security Administration, Energy Information Administration, American Staffing Association, Flight Radar 24

2019 Level and % Change 2019 is from the same week in 2019, unless otherwise noted. MOM = Month-over-Month; WOW = Week-over-Week.

All data is for the U.S. except for commercial flights.

¹ Data for level and 2019 level are both YOY % changes.

² Data is provided daily instead of weekly; the 7-day moving average is shown.

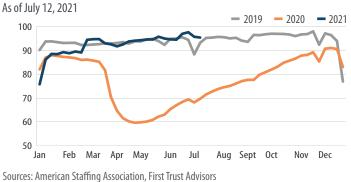
³ Data shows change in seated diners from 2021 to 2019 at restaurants on the OpenTable network across all channels: online reservations, phone reservations, and walk-ins. % change MOM and WOW are the current reading minus the month ago and week ago reading, respectively.

INITIAL JOBLESS CLAIMS

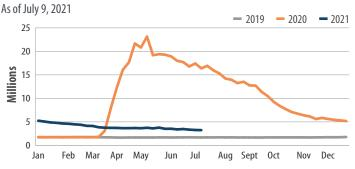


Sources: Bloomberg, Department of Labor, First Trust Advisors

ASA STAFFING INDEX



CONTINUING JOBLESS CLAIMS



Sources: Bloomberg, Department of Labor, First Trust Advisors

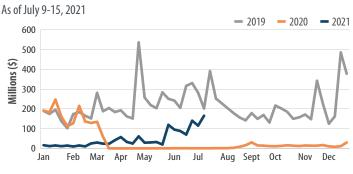
WEEKLY RETAIL SALES



RECOVERY TRACKER



BOX OFFICE RECEIPTS



Sources: Box Office Mojo, First Trust Advisors

STEEL PRODUCTION (NET TONS)



OPENTABLE STATE OF THE RESTAURANT INDUSTRY



Sources: Open Table, First Trust Advisors

SUPPLY OF MOTOR GASOLINE IN THE U.S. (MBBL/D)

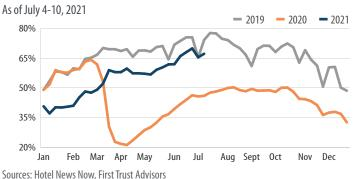


RAIL CAR TRAFFIC (CARS)

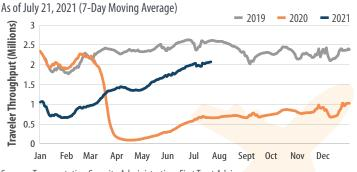


Sources: Bloomberg, Association of American Railroads, First Trust Advisors

HOTEL OCCUPANCY



TSA CHECKPOINT DATA



Sources: Transportation Security Administration, First Trust Advisors

GLOBAL COMMERCIAL FLIGHTS

